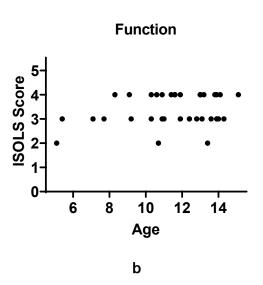
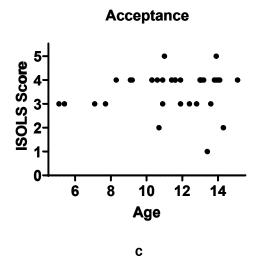
Bone & Jo<mark>int</mark> Open

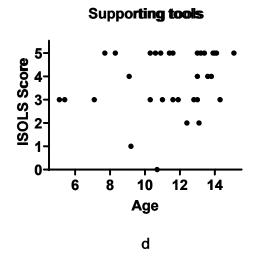
Supplementary Material

10.1302/2633-1462.510.BJO-2024-0114.R1









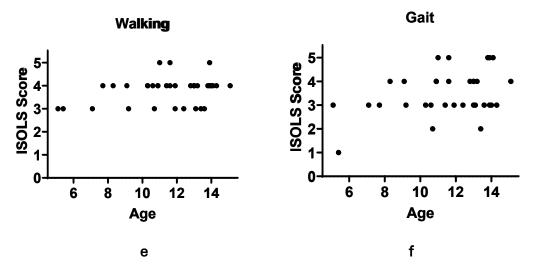


Fig a. Correlation of each International Society of Limb Salvage (ISOLS) score item with age at operation. a) Pain. b) Function. c) Acceptance. d) Supporting tools. e) Walking. f) Gait.

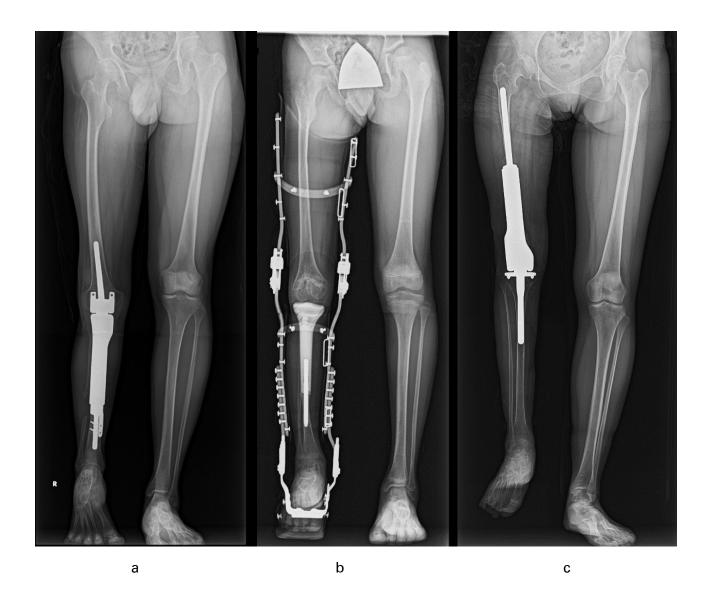


Fig b. Full-length lower limb radiographs of three cases with leg-length discrepancy of more than 5 cm at last follow-up. a) Case 1. At the last follow-up, the patient was 19 years old, male, and had a leg-length difference of 10.5 cm. b) Case 2. At the last follow-up, the patient was 12 years old, male,

and had a leg-length difference of 9.0 cm. c) Case 3. At the last follow-up, the patient was 26 years old, female, and had a leg-length difference of 8.7 cm.	